NUC5

CCT Selectable LED Under Cabinet

Product Description

NICOR LED under cabinet lighting is an attractive upgrade that can quickly increase the value and functionality of your work space. The NUC5 now offers a CCT Selectable design which allows for easy adjustment to 2700K, 3000K, or 4000K. The NUC5 presents a clean, professional look allowing you to use an existing wall switch or dimmer to easily control your lights. Offering uniform illumination, warm color and low operating temperatures, this under cabinet light can be used in residential, retail, and commercial applications. Whether in a kitchen, under a shelf or in a defined work space, these 1-inch low profile fixtures are perfect for task or accent lighting and illuminating products, apparel or collectibles.

Construction

- · Extruded aluminum housing for durability and ample heatsinking
- · Low 1-inch profile keeps the fixture unobtrusive and out of view
- · No UV or forward-projected heat
- UL Listed for damp locations

Optical System

 Uniform lighting with specially designed glass diffuser to prevent pixelation and "hot spots" on counter tops

Electrical

- · Dimmable with most TRIAC dimmers
- Custom low-profile driver engineered for optimal dimming across all sizes
- Operating temperature rating of 0°F to 120°F (-18°C 49°C)
- 120VAC Input

LED

- CCT Selectable at 2700K, 3000K, or 4000K
- Greater than 92 CRI with R9 greater than 50
- L70 rated for greater than >50,000 hours
- TM-21 Projected L70(6k) life >100,000 hours
- LM-79, LM-80 testing performed in accordance with IESNA standards

Finish

• Available in: Black, Nickel, White, and Oil-Rubbed Bronze

Installation

- Easy surface mount installation
- Pre-installed captive screws allow for quick mounting
- Positive latch door for easy access and installation
- $\bullet \ \ Versatile \ knockout \ selection \ allows \ for \ multidirectional \ wiring$

Warranty

• 5-year limited system warranty standard

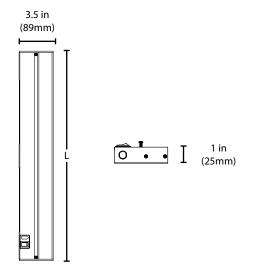
Project

Catalog

Type

Date





	Length Dimensions (L	.)
	Inches	Millimeters
NUC508	8	203
NUC512	12.5	317
NUC521	21.5	546
NUC530	30	762
NUC540	40	1016









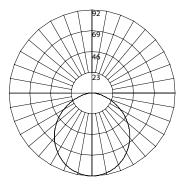




Photometric Data

NUC5 2700K 8"

Input Voltage (VAC)	120
System Level Power (W)	3.63
Delivered Lumens (Lm)	247
System Efficacy (Lm/W)	67.9
Correlated Color Temp (K)	2755
Color Rendering Index (CRI)	93
Beam Angle	106



Intensity Summary (Candle Power)		
Angle	Mean CP	
0	1242	
10	1220.3	
20	1141.6	
30	1020.6	
40	872.1	
50	698.6	
60	515.8	
70	344.4	
80	176.7	
90	2.1	

CCT Data Mul	tiplier
NUC508S30	1.12
NUC508S40	1.17

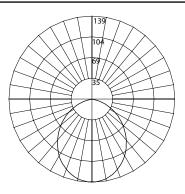
Cone of Light Tabulation			
Mounted height (Inches)	Footcandles Beam Center	Diameter (Inches)	
12	91.9	31.3	
18	40.9	47.0	
24	23.0	62.7	
30	14.7	78.3	
36	10.2	94.0	

Zonal Lumen Summary			
Zone	Lumens	% of Luminaire	
0-30	71	29.5%	
0-40	115	47.9%	
0-60	198	82.6%	
0-90	239	100%	
90-180	0	0%	
0-180	239	100%	

Fixture tested per LM-79-08. Photometric data is of the performance of a representative fixture. Results may vary in the field.

NUC5 2700K 12"

Input Voltage (VAC)	120
System Level Power (W)	5.25
Delivered Lumens (Lm)	381
System Efficacy (Lm/W)	72.6
Correlated Color Temp (K)	2736
Color Rendering Index (CRI)	92
Beam Angle	108



Intensity Summary (Candle Power)		
Angle	Mean CP	
0	138	
10	135	
20	127	
30	115	
40	99	
50	79	
60	56	
70	31	
80	9	
90	0	

CCT Data Mul	tiplier
NUC512S30	1.12
NUC512S40	1.17

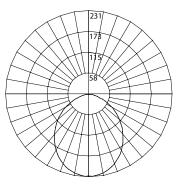
Cone of Light Tabulation			
Mounted height (Inches)	Footcandles Beam Center	Diameter (Inches)	
12	137.7	32.4	
18	61.2	48.6	
24	34.4	64.8	
30	22.0	80.9	
36	15.3	97.1	

Zonal Lumen Summary			
Zone	Lumens	% of Luminaire	
0-30	71	29.5%	
0-40	115	47.9%	
0-60	198	82.6%	
0-90	239	100%	
90-180	0	0%	
0-180	239	100%	

Fixture tested per LM-79-08. Photometric data is of the performance of a representative fixture. Results may vary in the field.

NUC5 2700K 21"

Input Voltage (VAC)	120
System Level Power (W)	8.66
Delivered Lumens (Lm)	632
System Efficacy (Lm/W)	73.0
Correlated Color Temp (K)	2747
Color Rendering Index (CRI)	92
Beam Angle	107



Intensity Summary (Candle Power)		
Angle	Mean CP	
0	230	
10	225	
20	212	
30	191	
40	163	
50	130	
60	93	
70	52	
80	16	
90	0	

CCT Data Mult	tiplier
NUC521S30	1.12
NUC521S40	1.17

Cone of Light Tabulation			
Mounted height (Inches)	Footcandles Beam Center	Diameter (Inches)	
12	229.6	32.4	
18	102.0	48.7	
24	57.4	64.9	
30	36.7	81.1	
36	25.5	97.3	

Zonal Lumen Summary			
Lumens	% of Luminaire		
176	29.1%		
287	47.3%		
497	82.0%		
607	100%		
0	0%		
607	100%		
	Lumens 176 287 497 607 0		

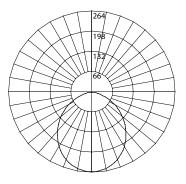
Fixture tested per LM-79-08. Photometric data is of the performance of a representative fixture. Results may vary in the field.



Photometric Data

NUC5 2700K 30"

Input Voltage (VAC)	120
System Level Power (W)	11.06
Delivered Lumens (Lm)	725
System Efficacy (Lm/W)	65.6
Correlated Color Temp (K)	2720
Color Rendering Index (CRI)	93
Beam Angle	107



Intensity Summary (Candle Power)			
Angle	Mean CP		
0	263		
10	257		
20	243		
30	219		
40	188		
50	150		
60	107		
70	59		
80	18		
90	0		

CCT Data Mult	iplier
NUC530S30	1.12
NUC530S40	1.17

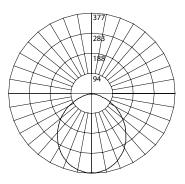
Cone of Light Tabulation		
Mounted height (Inches)	Footcandles Beam Center	Diameter (Inches)
12	262.6	32.4
18	116.7	48.7
24	65.7	64.9
30	42.0	81.1
36	29.2	97.3

Zonal Lumen Summary			
	Zone	Lumens	% of Luminaire
	0-30	202	29.0%
	0-40	329	47.2%
	0-60	572	82.0%
	0-90	697	100%
	90-180	0	0%
	0-180	697	100%

Fixture tested per LM-79-08. Photometric data is of the performance of a representative fixture. Results may vary in the field.

NUC5 2700K 40"

Input Voltage (VAC)	120
System Level Power (W)	15.52
Delivered Lumens (Lm)	1037
System Efficacy (Lm/W)	66.8
Correlated Color Temp (K)	2723
Color Rendering Index (CRI)	93
Beam Angle	107



Intensity Summary (Candle Power)		
Angle	Mean CP	
0	375	
10	368	
20	347	
30	313	
40	268	
50	214	
60	152	
70	85	
80	26	
90	0	

CCT Data Mul	tiplier
NUC540S30	1.12
NUC540S40	1.17

Cone of Light Tabulation						
Mounted height (Inches)	Footcandles Beam Center	Diameter (Inches)				
12	375.3	32.4				
18	166.8	48.7				
24	93.8	64.9				
30	60.0	81.1				
36	41.7	97.3				

Zonal Lumen Summary					
Zone	Lumens	% of Luminaire			
0-30	289	28.9%			
0-40	470	47.1%			
0-60	816	81.8%			
0-90	999	100%			
90-180	0	0%			
0-180	999	100%			

Fixture tested per LM-79-08. Photometric data is of the performance of a representative fixture. Results may vary in the field.

Performance Data						
Model Number	Nominal CCT (K)	Lumens	Watts	Lumens/Watt		
NUC508S	2700	247	3.63	68.1		
	3000	276	3.63	76.2		
	4000	289	3.63	79.7		
NUC512S	2700	381	5.25	72.6		
	3000	426	5.25	81.1		
	4000	446	5.25	84.9		
NUC521S	2700	632	8.66	73.0		
	3000	706	8.66	81.6		
	4000	739	8.66	85.3		
NUC530S	2700	725	11.06	65.6		
	3000	810	11.06	73.3		
	4000	848	11.06	76.7		
NUC540S	2700	1037	15.52	66.8		
	3000	1159	15.52	74.7		
	4000	1213	15.52	78.1		

Recommended Dimmers*

Lutron DIVA DVELV-300P Lutron SKYLARK SELV-300P Legrand adorne sofTap (341108)

*Not a complete list. Check compatibility before installation.



Ordering Information				Example: NUC521SWH
Series	Version	Length	сст	Finish
NUC	5	08 (8 inches)	S (Select)	BK (black)
		12 (12 ½ inches)		NK (nickel)
		21 (21 ½ inches)		OB (oil-rubbed bronze)
		30 (30 inches)		WH (white)
		40 (40 Inches)		

All reports based on current industry standards; field performance may differ from laboratory performance. Specifications and dimensions subject to change without notice.

This device complies with part 15 of the FCC Rules. Operation is subject to the following two conditions: (1) This device may not cause harmful interference, and (2) this device must accept any interference received, including interference that may cause undesired operation.

NOTE: This equipment has been tested and found to comply with the limits for a Class B digital device, pursuant to part 15 of the FCC Rules. These limits are designed to provide reasonable protection against harmful interference in a residential installation. This equipment generates, uses and can radiate radio frequency energy and, if not installed and used in accordance with the instructions, may cause harmful interference to radio communications. However, there is no guarantee that interference will not occur in a particular installation. If this equipment does cause harmful interference to radio or television reception, which can be determined by turning the equipment off and on, the user is encouraged to try to correct the interference by one or more of the following measures:

—Reorient or relocate the receiving antenna.

- Increase the separation between the equipment and receiver.
 Connect the equipment into an outlet on a circuit different from that to which the receiver is connected.
 Consult the dealer or an experienced radio/TV technician for help.

